PLCC PLASTIC LEADED CHIP CARRIER

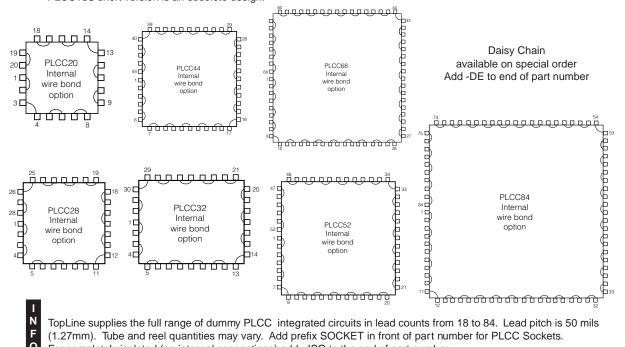




Clotal Color
J-LEAD 50MIL PITCH

DUMMY COMPONENT ORDERING INFORMATION									
NBR	BODY SIZE	Tape Info		Tube Part Number		7" (180mm) Tape & Reel Part Number		13" (330mm) Tape & Reel Part Number	
LEADS	INCHES	WIDTH	Рітсн	XP1	QTY	XM1	QTY	XP1	QTY_
*18	.29" x .43"	24mm	12mm	PLCC18SM	36	-	-	-	-
18	.29" x .49"	24mm	12mm	PLCC18M	36	PLCC18E7A	100	PLCC18E13A	1000
20	.35" sq.	16mm	12mm	PLCC20M	46~50	PLCC20E7A	100	PLCC20E13A	1000
28	.45" sq.	24mm	16mm	PLCC28M	37~40	PLCC28E7A	100	PLCC28E13A	500~900
32	.45" X .55"	24mm	16mm	PLCC32M	30~34	PLCC32E7A	100	PLCC32E13A	500~750
44	.65" sq.	32mm	24mm	PLCC44M	25~28	PLCC44E7A	100	PLCC44E13A	500
52	.75" sq.	32mm	24mm	PLCC52M	24~25	PLCC52E7A	50	PLCC52E13A	500
68	.95" sq.	44mm	32mm	PLCC68M	17~20	PLCC68E7A	50	PLCC68E13A	250~500
84	1.15" sq.	l _{44mm}	36mm	PLCC84M	14~17	PLCC84E7A	50	PLCC84E13A	250

*PLCC18S short version is an obsolete design.



TopLine supplies the full range of dummy PLCC integrated circuits in lead counts from 18 to 84. Lead pitch is 50 mils (1.27mm). Tube and reel quantities may vary. Add prefix SOCKET in front of part number for PLCC Sockets. For completely isolated (no internal connections) add - ISO to the end of part number.

Part # PLCC18(L)

Leads 18 Pitch 1.27mm (50mils)

Body Size 7.4mm x 12.5mm

Dwg PLCC18.pdf



Pin 1 Pin 1 1.27 15.4 12.5 4 Leads 0.61 10.2 PC Board Top View Dimensions = mm 3.17 3.67 3.17 0.43 7.32 x 12.5 1.27 Quick View Side View Detail

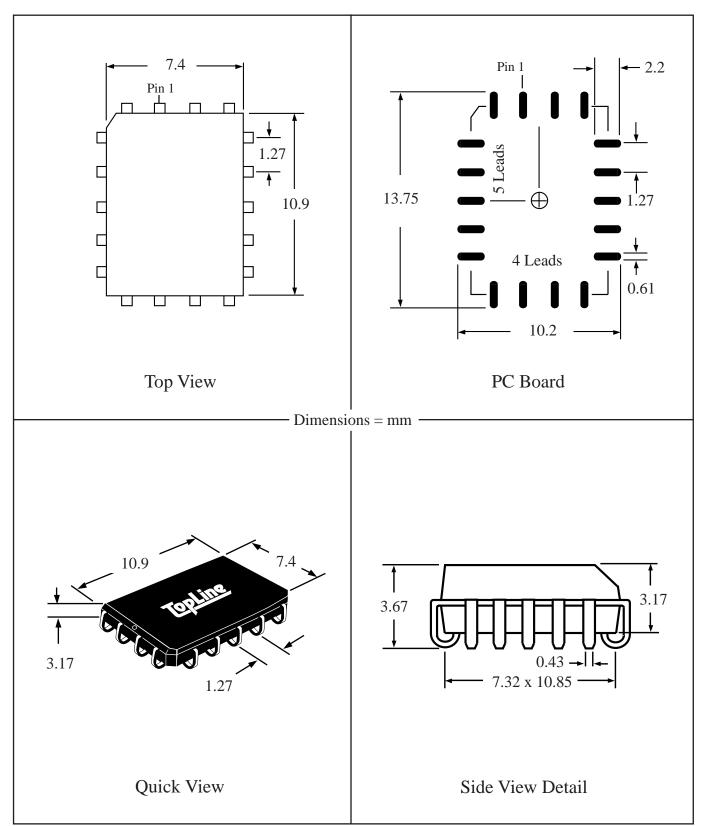
Part # PLCC18S

Leads 18 Pitch 1.27mm

Body Size 7.4mm x 10.9mm (.29" x .43")

Dwg PLCC18S.pdf





Leads **20** Pitch **1.27mm** (**50mils**)

Body Size **8.9mm** (.35" SQ)

Dwg PLCC20.pdf



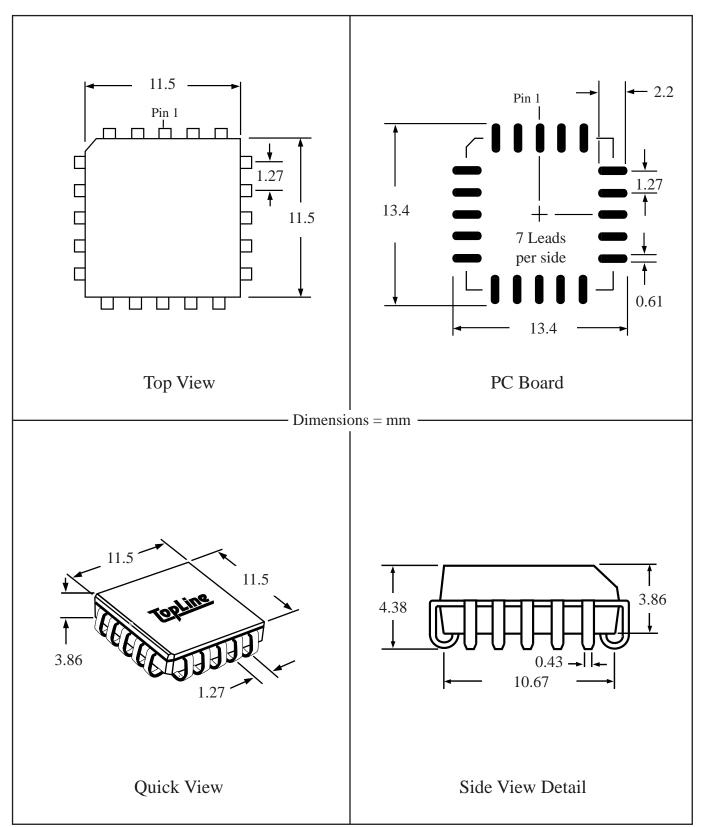
8.9 - 2.2 Pin 1 Pin 1 10.8 8.9 5 Leads per side 0.61 10.8 Top View PC Board - Dimensions = mm 8.9 3.86 4.38 3.86 0.43 8.13 1.27 Side View Detail Quick View

Leads 28 Pitch 1.27mm (50mils)

Body Size 11.5mm (.45" SQ)

Dwg PLCC28.pdf



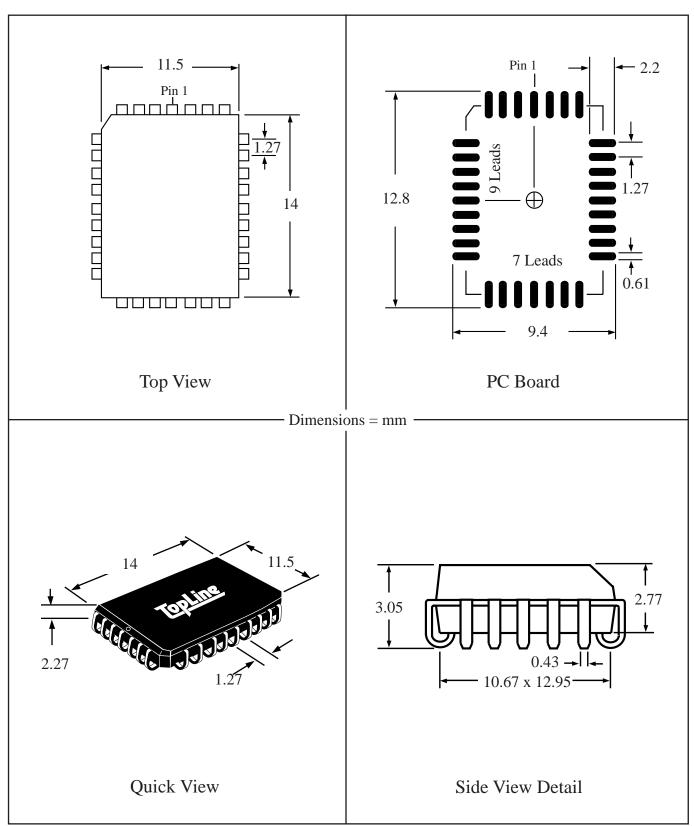


Leads 32 Pitch 1.27mm (50mils)

Body Size 11.5mm x 14mm (.45" x .55")

Dwg PLCC32.pdf





Leads **44** Pitch **1.27mm** (**50mils**)

Body Size 16.6mm (.652" SQ)

Dwg PLCC44.pdf



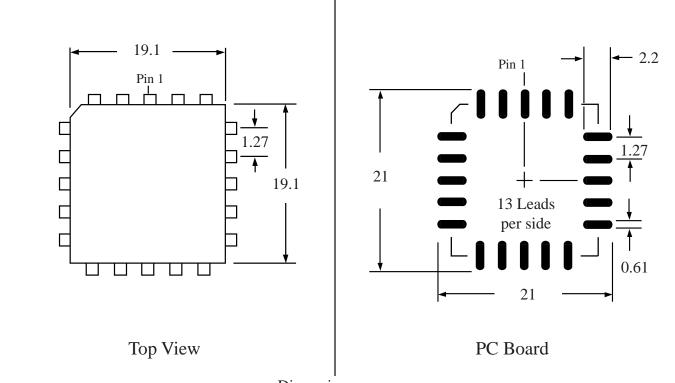
16.6 - 2.2 Pin 1 Pin 1 18.4 16.6 11 Leads per side 0.61 18.4 PC Board Top View - Dimensions = mm 16.6 16.6 3.86 4.38 3.86 0.43 15.5 1.27 Side View Detail Quick View

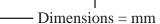
Leads **52** Pitch **1.27mm** (**50mils**)

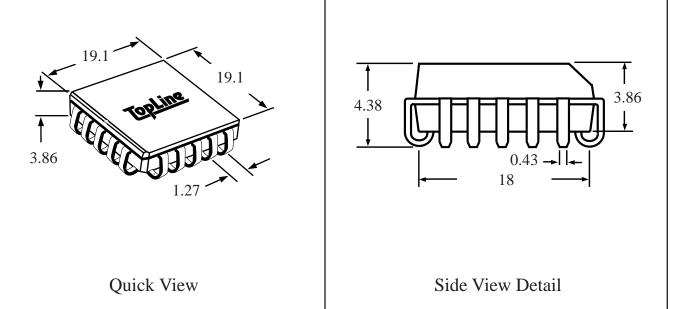
Dwg PLCC52.pdf



Body Size 19.1mm (.75" SQ) info@topline.to





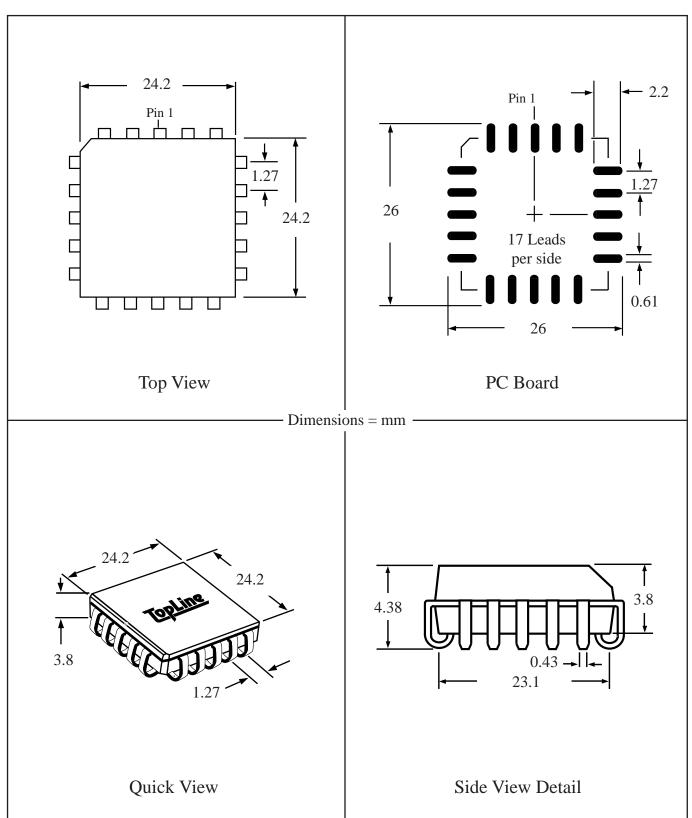


Leads **68** Pitch **1.27mm** (**50mils**)

Body Size **24.2mm** (.95" SQ)

Dwg PLCC68.pdf





Leads **84** Pitch **1.27mm** (**50mils**)

Body Size 29.3mm (.95" SQ)

Dwg PLCC84.pdf



